Hong Kong Exchanges and Clearing Limited and The Stock Exchange of Hong Kong Limited take no responsibility for the contents of this announcement, make no representation as to its accuracy or completeness and expressly disclaim any liability whatsoever for any loss howsoever arising from or in reliance upon the whole or any part of the contents of this announcement.

(A joint stock limited company incorporated in the People's Republic of China with limited liability) (Stock Code: 3606)

()

Contents

,

0 0,

Definitions of common terms

,

(1

, 1,000, 10,000 1 , 1,000 , 10,000 , 100 ,

,

1, 01

, 0 0,

福耀玻璃工業集團股份有限公司 福耀玻璃

Secretary to the Board of Directors Representative of Securities Affairs

, & 0 01

0 01

1111,1 , ,1 ' ,

Information on the Company's shares
Stock exchange on
which shares are listed Stock abbreviation

Class of shares which shares are listed Stock abbreviation Stock code

00 0

0

11 ,

(I) Principal accounting data

Principal accounting data

000 2019 01 01 21,103,878 0, , 1 , 1 , 0 2,897,868 ,11 , ,1 , 1 2,802,907 4,700,911 -1 .1 ,0 0, , , , 1, 0 -1 . , , 1 At the end of 2019 01 01 (%) 0, 0 , 0 21,382,603 1 ,01 ,1 1 , 0 , 1 38,838,517 1, 1 ,

(II) Principal financial indicators

			1	
Principal financial indicators	2019	01	(%)	01
(/)	1.16 1.16	1. 1.	 	1. 1.
(%)	13.55	0.		1.

(I) Differences in net profit and net assets attributable to shareholders of the Company in the financial statements prepared under the International Financial Reporting Standards and those under the China Accounting Standards for Business Enterprises

000

Net assets attributable to the shareholders of the Company

Net p	profit	the Co	mpany
For the Reporting Period		At the end of the Reporting Period	
2,898,433	,1 0,	21,370,366	0,1 0, 0
-565	<u>-</u>	12,237	1,0
2,897,868	,11 ,	21,382,603	0, 0 , 0

(II) Explanation on the differences under domestic and overseas accounting standards

1 , 00 .

. 01

000

	First Quarter(From January to March)	Second Quarter(From April to June)	Third Quarter(From July to September)	Fourth Quarter(From October to December)
	, ,	, ,	, , 1	, 0, 0
	0 , 1	,	0, 10	1,
, -	1 ,	,01	, 1	,
	0, 0	1, ,	1, ,	1, 0,



Name of items

, 0 , , 1 , 0, 11 ε

1, 01,

Closing balance

85,110

-3,795,000 860,894,383 -1 , 0 -11, , 0 - , , 1 - , ,011 - , ,000 - , 1 ,000 ,0 , ,0 ,

-1, 01, , 1 ,0

(I) Principal business and business model

.

2019 01
Business Revenue Percentage

01 Revenue Percentage (%) (%) (%) 18,957,337 89.83 1 , 1, 3,644,798 17.27 , 0, 0, 1 1,903,485 9.02 -16.12 -3,401,742 - , 0, 0 -1 . -1 . - , ,0 100.00 100.00 21,103,878 100.00 0, , 1 , 1 , 0

(II) Industry Overview

, _

,

' (),

0 , 0

(I) Review on the business of the Company

1. % - - , %

,

(II) Development, performance or status of the business of the Company

.

	Yea	r ended December 31	
Financial indicators	2019	01	01
(1)	4.35%	.0 %	1 . 0%
()	-29.44% 36.51%	0. % 1. %	0.1 % 1. %
()	17.36% 13.73%	. % 0. 0%	0. % 1 . %
()	13.55% 7.46%	0. % 11. 0%	1 . %
()	44.95% 74 90	1. % 1	0.0 %
(1) = (÷	1) × 100% 1) × 100%, ()	. ()
= (÷) x 100%, ()	÷)×100%,()	= (
= (÷) × 100%, () ÷	= (
) x 100%, ()) x 100%, ()	= (= (÷	÷) × 100%, ()	

· ·

(I) Industry landscape and development trend

, (),

(II) Development strategy of the Company

- () . , , ,

(1)

()

() , .

()

()

(1) , , ,

()

()

(III) Business plan

0 0,

0 0, 0 0.

0 0

(IV) Potential risks

2.

3. * A . • A

, . . ()0. ()0. ()0. () . ()0. ()0. ()0. ()0. ()0. () . ()0. () . (4.

- (1)
- ()
- ()
- ()

, , , , -

(1) ,

.

7. C

·,
.()
.()

, ()

22 A. A. A. M2019

9. E,

-, , ,

•

1, 01 .

.

. 10 () , 0 , 1 , 1, 01 01 ,

01 ,
1, 1, ,1 ...
01 .

, (), .

Holders of A shares

```
01 101)(《財政部、國家稅務總局、中國證監會關於上市公司股息紅利差別化個人所得稅政策有關問
題的通知》(財稅 01 101號)).
                                                     ),
                ), 0%
                                    ( ),
                        10%
( 00 . ) (《國家稅務總局關於中國居民企業向 支付股息、紅利、利息代扣代繳企業所得稅有關問題的通知》(國稅函 00 號)).
                               10%
  00 .)(《非居民企業所得稅源泉扣繳管理暫行辦法》(國稅發 00 號))
                               00 . )(《國家稅務總局關於非居民企業取得
股等股票股息徵收企業所得稅問題的批覆》(國稅函 00 號)).
 1)(《財政部、國家稅務總局、中國證監會關於滬港股票市場交易互聯互通機制試點有關稅收政策的通知》(財稅
01 1號)),
  10%,
```

```
1 )(《財政部、國家稅務總局、中國證監會關於深港股票市場交易互聯互通機制試點有關稅收政策的通
知》(財稅 01 1 號)),
                                         10%
                               ).
                10%,
Holders of H shares
      ( 1 00)(《關於個人所得稅若干政策問題的通知》(財稅字 1 00號))
                                           1,1,
                            1, 01
                                 00 . )(《國家稅務總局關於中國居民
企業向境外 股非居民企業股東派發股息代扣代繳企業所得稅有關問題的通知》(國稅函 00 號)),
                                   00
                                  10%.
                                   ( ).
               ( )
( 01 1)(《財政部、國家稅務總局、中國證監會關於滬港股票市場交易互聯互通機制試點有關稅收政策的通知》(財稅 01 1號)), -
0%
```

(01 .1)(《財政部、國家稅務總局、中國證監會關於深港股票市場交易互聯互通機制試點有關稅收政策的通知》(財稅 01 1 號)), - 0%

26 A. № 2019

.0 1 . 01

.

, , , 01 , 01 ,

(I) Employees

(II) Customers

(III) Suppliers

. 1. ., -

, , ,

·

, 01 ,

1 , 01 ,

, 0,000, 0 0.

1, 01

(1) ,0 ,000 % ...

() - , 10,000 , ,000

() 1 , ,000 , 1 ,000 1 , ,000

()

,000,

31 . Co.. `M.

() . %, , , %

> , 01 , & 1, 01 , 1 . % 1, .0 % 1, ,000, 1,10 , ,000, %, , 0 , 0 ,000, , 1 .1 %,

(I) Analysis of principal business

000

Items

For the Reporting Period		(%)
21,103,878 13,399,311	0, , 11, ,	1 .
1,481,567 2,194,223 148,259	1, , 1 ,0 1, 1 1 0,1	0.
4,700,911	, 1, 0	-1 .
-2,699,293	- , 1, 1	1
-115,537	- ,0 0,00	
813,130	1	0

Changes in income statement and explanations thereof:

Changes in cash flow statement and explanations thereof:

Items

For the Reporting Period *(%)* -100.00 , 0 - , 0 189,127 10 , 0 0. 1,881,463 , , 10 -1,00 , 1 ,0 -1 ,0 -100.00 ., .(福建三峰 汽車服務有限公司), -

1,00 ,000,000

000

Change Change Change in in gross profit in revenue as cost of sales as margin as **Gross profit** compared with compared with compared with Product Revenue Cost of sales margin last year last year last year (%) (%) (%) (%) -0.0 1,,, 1 , 0, - .0 1. , 1, 1.1 .1 1, 0 , 1, , - , 01, - , 01, . 1 1,10 , 1, , 11

Principal business by product

Principal business by region

Change

Region	Revenue	Cost of sales	Gross profit margin (%)	Change in revenue as compared with last year (%)	Change in cost of sales as compared with last year (%)	in gross profit margin as compared with last year (%)
	10, 0 ,	, 1,	1.		1	
	10, , 0	,0 ,	1.			.0
	1,10 ,	1 , , 11	. 1		1.	.01

Principal products	Unit	Production volume	Sales volume	Inventory	in production volume as compared with last year	in sales volume as compared with last year	Change in inventory as compared with last year (%)	
		10 .	10 .0	10.			1.1	
	0'000	1 .	1 .	. 0		.0	-1 . 1	

(3)	C.●		

000

Amount for the period accounting

for total costs

Product	Amount for the period

(%) 7,815,401 833,841 62.32 6.65 2,061,493 16.44 1,829,921 14.59 809,974 33.45 795,809 32.86 195,899 8.09 619,891 25.60

(%) (%) .1 , 1 , -1. 1 .1 ,01 , 1 .0 1, 1 ,1 1. 0. 0 , 1 1. 1 , 1. 1, 0.

•

, , , 00, 1 . % , - , 0%

By product

1,0 , ,00, 1.0% , - - . 3. Бу

(&)

1 ,1 0 0 1 ,1 0 (%) & & (%) (%)

000

5. 1, 01 , 1, ,000

0

6.1 C. ...

'000

1,

Items			Amount for the Reporting Period	Amount for the corresponding period last year
	/()		, 00, 11 - , , -11 , 1, ,0 1	, 1, 0 - , 1, 1 - ,0 0,00 - ,
(1)	, 01 .	,	. 11, 0	,
		1, 0	,	·
()	,	, , -		, 0 .
()	11 .	,		1.1

8. C. M. ...

.

1

.

-

(%)

1 . %, 0. %

'000

 10,718,806
 , 00, 01

 657,265
 , 76,095

 -8,352,669
 - , , ,

 3,099,497
 ,0 , 0 ,

 21,381,318
 0, 0 ,

 24,480,815
 , , 1

 12.66%
 1 %

- •

.

(II) Analysis on assets and liabilities

1. A , M , / , M

The percentage of closing
Closing balance to the total assets

000

Items

Items

The percentage of closing
Closing balance to balance the total assets

(%)

180,000 0.46

860,894 2.22

784,418 2.02

(%)

0.00 1, . 1

n ·

1.1 1.0

100.00

. 01 ,

y.

· i

(01, 0

Items

-

-

Closing balance 571,282	The percentage of closing balance to the total assets (%)		(%)	<i>(%)</i> 100.00		
85,983	0.22			100.00		,
72,491	0.19			100.00		·
3,604	0.01			100.00		· .
9,525,806	24.53	,1 ,	0.	.1	-	
-	-	1	0.1	-100.00		·
673,449	1.73	,11	1.).	(-

(III) Analysis on industry operating information



(IV) Analysis on investments



. 1

19.38

89.71

```
. (福耀汽車鋁件(福建)有限公司)
                 1, 01
                                                  100%
                        ., (福建福耀汽車飾件有限公司),
                                                 1 , 01 ,
                                     ., .
                            (江蘇三鋒汽車飾件有限公司)(
                         (江蘇福耀汽車飾件有限公司),
                   (福建三鋒投資有限公司)
                   1 , 01
 )
                     ( . . )
 1 , 01 ,
. (福耀科技發展(蘇州)有限公司)
                                                   100%
       ( ) ., .
                       01
                              (1)
                                                ,000,()
                                               100%
       , ,000,() ( )
                              10
(1)
                               100%
                                                 ., .(福
    建福耀汽車飾件有限公司),
```

(2) F. A. A. B. M. A. L.

Name of items		Closing balance		
	, 0 , , 1	85,110	-1 , 0 - , , 1	-11, , 0 - , ,011
-	, 0, 11	-3,795,000 860,894,383	- , ,000 ,0 ,	- , 1 ,000 ,0 ,
	1, 01,		-1, 01,	, 1 ,0
		784,417,775	, 1 ,	-10, 1, 1
	1, ,	1,641,602,268	1, 0 , , 0	, , 1

,

(V) Material disposal of assets and equities

, ., (福耀集團北京福通安全玻璃有限公司) . (太原金諾投 ., (太原金諾實業有限公司), 資有限公司)() , 01 , 1,00 . , 1% .0). 1,00 . , 01 , 01 , 0.0 1% 1. 0 1, 01 . , 01 , 0, 01 .

01 , , 01 , % 0, 0 0. % ,0 , 00 , , 00 1 , , 00. 01 . % , 01 , 01 () , 01 // , 01 , , 01 % () , 01 (// . .)

(VI) Analysis of principal controlled and investee companies.

			0	000		()
The Company	Business Nature	Major products or services	Registered capital	Total assets	Net assets	Operating revenue	Operating profit	Net profit
.,			, 1 .	, . 0	1	,0 .	0, 1 .1	, 0.1
() ., .		,0 , 00	, .	1 ,0 .1	1 .	,0 1.	1,
·	9		,000,000	, . 1	11 ,0 .	1,1.	, .10	, .
., (天津泓德/ 璃有限公司)	汽車玻	, ,	0,000	1 , .10	, .0	1 , .	, 1 .1	0, 11.
. (本溪福耀浮法玩	玻璃有限		0,000	1 ,0 .	1 .	1, .	,1 .	0,01 . 0
公司)			0,000,000	,111.11	, .	0, .	1 , .0	, 0 .

100% (福耀伊利諾伊有限公司) , (福耀美國 資產公司).

.

1.

(I) Formulation, implementation and adjustment of cash dividend distribution policies

(II) Plan or proposal for distribution of dividend on ordinary shares or for conversion of capital reserve into share capital of the Company for the last three years (including the Reporting Period)

					000	
Dividend Year	Bonus share for every 10 shares	Dividend for every 10 shares	Conversion into share capital for every 10 shares	Amount of cash dividends	Annual profit attributable to owners of the Company in the consolidated statements for the dividend year	Percentage of annual profit attributable to owners of the Company in the consolidated statements
	() ()()	()	()		(%)
01 01	0	11. 0	0	1, 1, , , 10	, , ,11 ,	0.0
01	0	. 0	0	1, 1,	,1 , 1	

(I) Undertakings of the of de facto controller of the Company, shareholders, related parties, acquirer and the Company during or subsisting to the Reporting Period

Nature of the Undertaking Undertaking

Undertaking

(I) Analysis and explanation on the reasons and impacts of changes in accounting policies and accounting estimates of the Company

0,000

Current appointment

() 1 10

Name Remuneration

(),

(I) Non-exempt continuing connected transactions disclosed in accordance with the requirements of the Hong Kong Listing Rules

) ., . ((1) , 01 , , 01 , , 0 . , 1 . 0 1, 01

, 01

1, 01 ,

Nature of the transaction:

Consolidated Annual caps on transaction transaction amount amount in 2019

in 2019

01

0 , 01

. 1, 01 , -

Nature of the transaction

., . /

·

-

1.

.

(),

.

.

1, 0 1.

·

()

,

., . /

Annual caps Consolidated on transaction transaction amount amount in 2019 in 2019

,000,000 , 0 ,100

()

01

,

,

.

(II) Non-exempt connected transactions disclosed in accordance with the requirements of the Hong Kong Listing Rules

(III) Connected transactions related to daily operations (disclosed in accordance with the requirements of the SSE)



									01	(
)				
										0'000	
Connected party				Connected relationship	Type of connected transaction	Content of connected transaction	Pricing principle of connected transaction	Estimated amounts in 2019	Actual amounts in 2019	Percentage of amount of the same type of transactions (%)	method of connected
	()	٠,					1 ,000.00	, .0	.00	0
., .								,000.00	1,0.	.00	0
	()	٠,					0.00	1 .1		0
., ·								0.00	11 .	0.01	
-	()	٠,		j	1		1 0.00	10 . 0	100	0
	()	٠,		()			.00		100	0
	()	٠,					00.00	1 .1	0.0	0
., .								0.00	. 1	1.	0
								, .0	, 0. 1	. 1	0
	٠,							, ,	1, .0	0.	0
											U
								1 .	, .		
				01	,		,		., .		01
									(01)

2. E, M. •M. .•, , , .• .•, A A, .•, Q , Q , M

0'000

Connected party	Connected relationship	Type of connected transaction	Content of connected transaction	Pricing principle of connected transaction	Amounts of the connected transaction	the same	Settlement method of connected transaction
., ·						100	0
., .					0.	100	0
						100	0
,, .							
				1	0 .	1	1
			., ·	,	1		1 1

(IV) Connected transactions in relation to asset or equity acquisition or disposal



(V) Amounts due to or from connected parties

(i) Guarantee

External guarantees of the Company (excluding guarantees to subsidiaries)

'0,000

) 0 ()(0 Guarantees of the Company and its subsidiaries to subsidiaries 0.000 () 1 , Total amount of guarantees of the Company (including guarantees to subsidiaries) (+) 1 , (%) () 0 0 () 0

(ii) Cash and Assets Management by Entrusting

(1) MM .• , M M . . M . . . M

Type

0,000

Amounts Capital source Outstanding overdue but not **Amounts** balance yet recovered 0 , 00.00 ,000.00 1. 1 , 01 ,), 1 , 01 ,

(I) Poverty Alleviation by the Company

0

(富閩基金會)

1.

0. 0. 0. 1.

, , 1. , 1. & (11.1)

ı , ,

1

0.1

```
3.
                                                                           0'000
                                                                                       Number and
                                                                                    implementation
      Index
                                                                                       information
                                                                                             , 1
0
                   1.
                                                                                             ,0 0
                                                                      '
                                                                       1.1
                                                                       •
                          1.
                                                                                               10
                                                                                              1 0
                          1.
                          1.
                                                                                             00
                                                                                            1, 10
                                                                                             , 0
                                                                                            1,0
                       .1
                                                                                            1, 00
                                                                                               00
```

,000 00 00

(全國脫貧攻堅奉獻獎)

00, .,

, , , 00

(II) Social Responsibility

, 01 ., (// . . .) (// . .) 01

(III) Environmental Information



0,000 0,000 / .

· ·

 $(3) \quad \mathsf{E}, \quad \bullet, \quad \mathsf{M}, \quad \mathsf{A} \quad \mathsf{M}, \quad \mathsf{M}, \quad \mathsf{M}, \quad \mathsf{M} \quad \mathsf{M}$

00 00 00 , 100 011), 100,000 / . 0,000 0,000 / . (2)

(I) Changes in ordinary shares

(I) Issue of securities in the Reporting Period



(I) Total number of shareholders

(II) Particulars of shareholdings of the top ten shareholders and the top

1 0,

0

0

(II) Particulars of shareholdings of the top ten shareholders and the top ten shareholders with tradable shares (or shareholders not subject to selling restrictions) as at the end of the Reporting Period

	F	Particulars of top 10) shareholders	5			
Name of shareholder (Full name)	Increase/ decrease during the Reporting Period	Shareholding at the end of the Reporting Period	Number shares he with sellin Percentage restriction		Pledged or	Nature of shareholders	
			(%)		Status of shares	Number	
()	00	1, 0,000 0, , 1	1.0				
	0	0,000,000	11.				
	- , ,	, , 1 , , 1	1.				
	., . 0	1 1	1.			,000,000	
110	1, ,	, 00,000 ,0 ,	1. 1 1.1				
00	,0 ,	, , 1	1.10				
00 00	, 0, 0	, , 0	1.10				

Shareholding of the top ten shareholders not subject to selling restrictions

Name of shareholders	Number of tradable shares held without selling restrictions	Type and number of shares Type Number
()	1, 0,000	1, 0,000
	0, , 1	0, , 1
	0,000,000	0,000,000
	, , 1	, , 1
	, , 1	, , 1
a ·	1 1	1 1
110	, 00,000	, 00,000
110	,0 ,	,0 ,
00 001	, , 1	, , 1
00 00	, , 0	, , 0

.

(香港中央結算(代理人)有限公司)

•

(III) Interests and short positions of directors, supervisors and chief executives in shares, underlying shares and debentures

Name	Capacity/nature of interest	Number of shares interested	Percentage of total issued share capital of the relevant class of shares ⁽³⁾ (%)	Percentage of total issued share capital of the Company ⁽³⁾ (%)	Class of shares
(1 -	,1 1, ()	1. ()	1 . ()	
) ⁽¹⁾		1 ,0 , 0 ()	0. 0()	0. ()	
)()					

- 1, 01.
-),

(IV) Interests and short positions of substantial shareholders in shares and underlying shares

1, 01 , %

Name		Capacity/nature of interest	Number of shares interested	Percentage of total issued share capital of the relevant class of shares ⁽⁴⁾ (%)	Percentage of total issued share capital of the Company (4)	Class of shares
	(1)	1	,1 1, ()	1. ()	1 . ()	
			0, , 1 () 0,000,000() , , 00()	1 . 0() 1 . () 1 .1 ()	1 . () 11. () . ()	
	. ()		, 0 ,0 () , , 0()	. () 10. ()	1. 1() .10()	
	, . ()		, , 00()	11.0 ()	. ()	

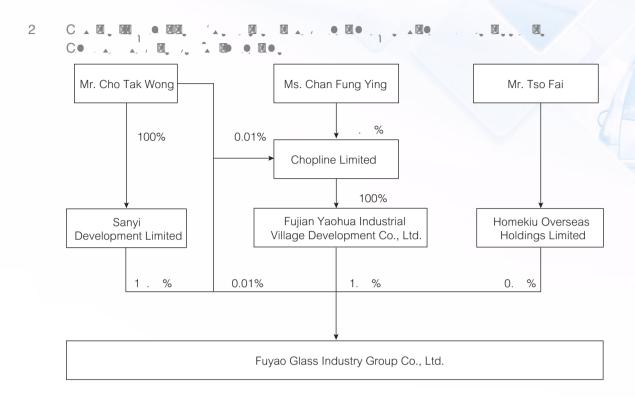
- 1, 01.
- () () . , 1, 01 ,

(I) Controlling Shareholder

- -

, 1 1 --

(II) De facto controller



10%

Name of legal person or legal person shareholder

Person-in-charge or legal Date of establishment Organization code

Organization code

Registered capital business or management activities

, 010 100000 000 1 0,000,000 ,

(I) Changes in shareholding of current and resigned directors, supervisors and senior management and their remunerations during the Reporting Period

Name	Position	Gender	Commencement Age date of the term	Cessation date of the term	Number of shares held at the beginning of the year	Number of shares held at the end	Changes in shares held for the year	Reason for changes	Total remunerations before tax received from the Company during the Reporting Period (0000)	Receiving remunerations from connected parties of the Company or not
	,		, 01	, 0 1	1,	1,	0		1 .	
	-		, 01	, 0 1					1 .	
	1		0, 01	, 0 1					. 0	
	1		, 01	, 0 1					0.	
			0, 01	, 0 1						
	-		, 01	, 0 1					.00	
	-		1 , 01	, 0 1					.00	
	-		, 01	, 0 1						
	-		0, 01	, 0 1					. 0	
	-		0, 01	, 0 1					. 0	

Name		Position		Gender	Age	Commencement date of the term	Cessation date of the term	Number of shares held at the beginning of the year	Number of shares held at the end of the year	Changes in shares held for the year		remunerations before tax received from the Company during the Reporting Period (0'000)	Receiving remunerations from connected parties of the Company or not
						, 01	, 0 1						
					1 1 0	, 01 0, 01 , 01 , 01 , 01 , 01 , 01	, 0 1 , 0 1 , 0 1 , 0 1 , 0 1 , 0 1 , 0 1	, 00	, 00	0		1 .00 . 0	
()		-			, 01	0, 01					1.0	
()		-		1	, 01	0, 01					1.0	
()		,			, 01	, 01					.1	
	•	1		I	1	I	I	1 ,0 1	1 ,0 1		I	, .	1
				1.		,		·	,	,			

Total

Name Major working experience

00 .

01 (01), 01, 00

理有限公司),

001 00 , 000, 1 . 00 ,

01 . .

Name

Major working experience

J J

Name Major working experience

011. 00) 01 , (01 . .) 010 01 , 010 00 .), 00 01 . 01 . 010 01 001 010. .) (000. 01 . 01 . . ., . (), 00 01 . 1 , 000,

00 .

1

Name

Major working experience

1 0.

```
1
```

Name Major working experience

```
0000 ).
. )
             00
                    01
01 . .
    1 .
                                                    1 .
               . . . 001
                                                     00 .
010.
          01 .
       01 ,
00 00
1 0,
011
                        00 ,
```

```
Major working experience
Name
                                                               01 .
                                           , 01 ,
                                  01
                                                      010
                                                              01,
                                   010,
                                                              00
                00 ,
                          00 . .
           00 .
                                                         1 1.
                                                            01 . .
                                                             01,
                                                   01
                                                               01
                         . (福耀玻璃集團(重慶)有限公司)
                                                     00
                                                              01 .
                           (《工商管理核心課程研修班結業證書》)
                                      01 .
              01 . .
                                                          01 ,
( )
., .)
01 . .
                          ., . ( ) 01
```

01 . .

010. .

011

```
1
```

```
Major working experience
Name
                                     01
 ( )
                        01
                                                       00 .
                                           01
                                00
                           00
                                                    &
                            00 .
                                                     )
                         ),
                                        011,
                                                                      ),
                                                    00 ,
                                   00
                                         001
( )
                         01
                                       01 .
                                                                 00 1 ),
                           . (深圳華大基因股份有限公司) (
00 ),
                                                             01
                                                                          01 ,
                                    011
                                              01 ,
                                                                           010
                       011
                                                                     00
              00 .
```

00 .

010,

001

88 A. L. . . M2019

Name Major working experience

(II) Positions in other entities

Name	Name of other entities	Position held in other entities	Commencement date of term	Cessation date of term
			, 01 10, 01	, 01
			, 01 , 01	, 0 0 , 0 0
	n		1 , 01 1 , 01	
	, .		1 , 01	
	., .	-	1 , 01	1 , 0 1
	•1 •	-	, 01	, 00
	9	-	1 , 01	1 , 0
			1, 01	
	& ., .	-	1 , 01	
		-	, 01	
	•,	-	, 01	
	•	-	1, 001 , 01	, 0 1
	••	-	1 , 01	
		-	1 , 01	11, 0 1
	., .	-	, 01	, 0
		-	1 , 01	1 , 0 1
	·, ·	-	, 01	0, 0 0
	g ·	-	, 01	
			, 01 1, 01	
	&		, 00	
	() ., .	-	, 011	

Name

Name of other entities	Position entities	held in other	Commencement date of term	Cessation date of term
		-	, 01	, 0
			10 01	
			10, 01	
	,	-	1 , 01	1 , 0 0
		-	1 , 01	1 , 0 1
		-	1 , 01	1 , 0
		-	, 01	, 0
	,			
3				•
			_	
				•
		,	\	,
	•	().	,
				,
		().	
				,

1

(I) Employees

--- 1, 1

Composition of professions

Type of profession

Number of staff

1 ,

1,

Education level

Type of education level

Number of persons

,0 , 1 , ,1 0 1

(II) Remuneration policy

(III) Training plan

,

, ,

1).

, 01

.

-

.

,

, . .

(I) Shareholders to Convene an Extraordinary General Meeting

, 10% 0

(II) Shareholders to Convene a Meeting for a Certain Class of Shareholders

(III) Procedures for Putting Forward Enquiries to the Board of Directors and Relevant Contact Details

(IV) Procedures for Proposing a Resolution to the General Meeting and

%

(I) The Board of Directors

Relevant Contact Details

1, 01 .

,

,

(II) The Management

, , ,

,

(I) Directors' Attendance at the Meetings of the Board of Directors and General Meetings

		Number of		Attendance at meetings of the Board of Directors						Attendance at the General Meetings	
Name of Directors	Whether he/she is an independent director	meetings of the Board of Directors required to attend	Number of times of attendance in person	Number of times of attendance through communications	Attendance rate (%)	Number of times of attendance by proxy	Number of absences	Absent for two consecutive meetings	Number of General Meetings attended	Attendance rate (%)	
				1		1	0		1	0	
				1		1	0		1	0	
				1	100	0	0			100	
		1	1	0	100	0	0		1	0	
				1		1	0		0	0	
				1	100	0	0		1	0	
				1	100	0	0			100	
		1	1	0	100	0	0		1	100	
		1	1	0	100	0	0		1	100	
()				1		1	0			100	
()				1	100	0	0		1	0	
()		1	1	0	1	0		0	0	
							,		,	01 , .	
-									-		
			0 01			01					
			0, 01 .	,							

(II) Training of the Directors

, ,

1, 01 ,

1, 01

(III) The Performance of the Duty of Corporate Governance by the Board of Directors

)

. -

01

-.10(1) - , .10

- , .10 --

-. -

-

, ,

0 01,

(// . . .)

. -, .10()

. .1

,

•

(I) The Strategy and Development Committee

```
Session of meeting Date

Topic

Attendance

1,01

1,01

01

100%

100%

1,01

100%

1,01

100%

1,01

100%
```

(II) Audit Committee

()0,0. (... (D ,0)0.. (-..)0. 0 ... (0,0)0..)0. ... (0,0)0. ... (0,0)0. ... (0,0)0. ... (0,0)0. ... (0,0)0. ... (0,0)0. ... (0,0)0. ... (0,0)0. ... (0,0)0. ... (0,0)0. ... (0,0)0. ... (0,0)0.. (0,0

,

,

,

.

```
Session of meeting
                 Date
                            Topic
                                                                 Attendance
                                           01
01
                   1 , 01 1.
                                 01
                                                             01 ,
                                  01 , .
                                   ., . 01 , .
                                                          01 , .
                              10.
                                         01
                     , 01
                                             01
         )
                       , 01 1.
01
                       0, 01 1.
                                                   01
                                    01
                                                                                0,
      01 .
```

(III) Nomination Committee

. .

. 01 0, 01 ,

.

•

. .1

9

-

,

, 1.

·

ltem	Category	Category	Percentage in the members of the Board of Directors
			% %
	0- 0 1- 0 1- 0 1- 0	1	% 11% % 1 %
	-		% % %
	- - 10	0 1	% 0 11% %
			%
()		1	% 11%

,

Session of meeting Date Topic 1 , 01 1. , 01 1.

0, 01 .

(IV) Remuneration and Assessment Committee

01

Attendance

01

0, 01 ,

0, 01

Session of meeting Date

1 , 01 ()

01, 01

01,

Topic Attendance

01

01 0, 01 .

> 01 , 01 0, 01 ,

```
Session of meeting
                           Topic
                                                    Attendance
               Date
                1 , 01 1.
                                            01
( )
                                                 01
                                            01
                                                100%
                    , 01
                                      01
                     , 01 1.
                                       01
                     0, 01 1.
                                       01
```

.

). .

· , ,

,

.

.

(I) Statement of the Responsibilities for Internal Control

(II) The Establishment of Risk Management and Internal Control System of the Company

-

4. M. A. C. A. O. M. C. A. Î. A. A. M. A. M. A. O. M. A. C.

(III) Review of Risk Management and Internal Control System

(IV) Internal Audit

(

01 .

Name of bonds		Stock short name	Code	Issue date	Maturity date	Balance of bonds	Payment of interest and principal	Stock exchange
(01	1 01	1	, 01	, 01	0		
	9							

Interest Payment of Corporate Bonds

```
01
1
                    .00% (
                                      ).
1.
                                      , 01 1, 01.
                                                          01
                                 01
                                               1 , 01
                                                . ).
                                                1, 01 .
                                       , 01
                                                          01
                                  01
                                                1 , 01
                                                . ).
                                                             , 01
       1, 01 .
                   , 01
                                  (
                   10, 01
```

Repayment of Bank Loans with Capital Raised from Current Corporate Bonds

No.	Name of banks		Amount	Payment date
1	,	()	0, , . 0, , 0 .	, 01 , 01
	, ,	()	0,000,000.00 00,000,000.00 10, ,1 1.	, 01 1, 01

Replenishment to Liquidity with Capital Raised from Current Corporate Bonds

1 , ,	mount
	(
, ,	
, , ,0 ,	- 1
, o , O, ,	4
0,0 ,	
, 1, 1, , ,	0 1
101 ,	
, ,	

2. Procedures for the Use of Proceeds

01 ()()() (

Credit enhancement mechanism of Current Corporate Bonds

Debt repayment plan of Current Corporate Bonds 2.

, 01 (// .

```
( . .
    , 01 1, 01),
, 01. ,
    10, 01 ( . . . ), ( . . . ).
, 01 ,
01
                         01
, 01 ,
01
, 01 ,
01
1, 01 ,
                         01
                                , 01 , , 01 , , 01
( // . . . )
```

```
0'000
Main indicators
                                                          01
                                             2019
                                                                            (%)
                                       579,397.59
                                                                           - .
- .00
. 0%
                                             1.20
                                                            1.
                                            0.98
                                                            1.00
                                                           1. %
                                           44.96%
                                             0.47
                                             7.95
                                                            1 .11
                                                            1 . 1
1 .
100%
                                            14.51
                                            12.56
                   (%)<sup>()</sup>
                                            100%
                    (%)(10)
                                                            100%
                                            100%
(1)
( )
( )
                                  ) ÷
( )
                                       ) × 100%
( )
```

.

,

```
126 A. A. A. M2019
```

Key Audit Matter

Key Audit Matter

.

.

How our audit addressed the Key Audit Matter

· , _ -

Other Information

Responsibilities of Directors and Those Charged with Governance for the Consolidated Financial Statements

Auditor's Responsibilities for the Audit of the Consolidated Financial Statements (Continued)

.

·

, .

,

PricewaterhouseCoopers

, 0 0

1	0
/	U.

		As at 31 Dece	ecember		
		2019 RMB'000	01 '000		
ASSETS Non-current assets					
, 		18,037,545 701,329 1,050,928 376,042	1 ,11 ,1 1,0 0,		
-	10 10 11	43,948 155,857 -	0, 0 1 ,0 0,1		
-	1 1	518,505 180,000	, 1		
Ourself and the		21,064,154	1 , ,101		
Current assets	1 1 1	3,280,465 4,492,347 860,894	, 1, 0 , ,		
	1 1 1 1	784,418 85 3,485 8,352,669	, 1 , ,		
		17,774,363	1 , 1,1 0		
Total assets		38,838,517	, 0 , 1		
EQUITY AND LIABILITIES Equity attributable to owners of the Company					
	1 1	2,508,618 6,202,553	, 0 , 1 , 0 ,		
	1 1	2,830,500 9,840,932	, , 1 ,1 ,1		
Non-controlling interests		21,382,603 (1,285)	0, 0 , 0 (1,0)		
Total equity		21,381,318	0, 0 ,		

1 01	()	
		As at 31 D	ecember
		2019 RMB'000	01 '000
LIABILITIES Non-current liabilities -	0 1 1	1,193,000 571,282 72,491 161,080 673,449	1, , 1 ,
		2,671,302	1, ,
Current liabilities	0 1 1	4,206,392 695,400 264,917 9,525,806 3,795 85,983 3,604	, , , 0 1, ,1 , ,0
		14,785,897	1 , 0 , 1
Total liabilities		17,457,199	1 , 00,
Total equity and liabilities		38,838,517	, 0 , 1
1			
	1 0 1		0 0

Cho Tak Wong

Chen Xiangming

Profit for the year

Other comprehensive income:

Other comprehensive1i602;0614e for the year, net of tax

Year ended 31 December

rear chaca c) i December
2019 RMB'000	01 '000
2,897,617	,10 , 0
162,490	1 ,

		Attributable to owners of the Company						
	Note	Share capital	Share premium '000 (1)	Other reserves	Retained earnings '0000 (1)	Total '000	Non-controlling interests '0000	Total equity
Total equity at 1 January 2018		, 0 , 1	, 0 ,	1,,	, , 0	1 , 0 , 0	<u> </u>	1 , 11,
Comprehensive income:					,11 ,	,11 ,	(1 , 1)	,10 , 0
Other comprehensive income:				1 ,		1,		1 ,
Total comprehensive income					,11 ,	1 1	(1 , 1)	1 1
Total transaction with equity holders: 01 01					(, , 10)	(, , 10)	(1 ,0)	(, ,00)
Total transaction with equity holders, recognised directly in equity					(, , 10)	(, , 10)	(1 ,0 _)	(,,00)
Appropriation to statutory reserve	1			, 0 (1,0)	(, 0)	(1,0)	1,	1,
Balance at 31 December 2018		, 0 , 1	, 0 ,	, , 1	,1 ,1	0, 0 , 0	(1,0)	0, 0 ,
Total equity at 1 January 2019		2,508,618	6,202,553	2,329,412	9,163,125	20,203,708	(1,034)	20,202,674
Comprehensive income:		_	_	_	2,897,868	2,897,868	(251)	2,897,617
Other comprehensive income:		-	-	162,490	_,,	_,,	(== 1)	_,

		Year ended 31 D	
		2019 RMB'000	01 '000
Cash flow from operating activities	()	E 20E E00	
	()	5,365,526 (664,615)	,0 , (1 ,0)
Net cash generated from operating activities		4,700,911	, 1, 0
Cash flow from investing activities			
•	()	40,473	,
	()	303 (20,314)	(0,1 1)
,		(2,682,354) (25,180)	(, ,)
		(71,968)	(0,)
		(465,000)	(000,
	10	330,788	1,
	10	4,832	1 ,
,		189,127	10 , 0
Net cash used in investing activities		(2,699,293)	(, 1, 1)
Cash flows from financing activities		40.04= ===	
,	1	16,917,757 (14,637,413) (1,881,463)	1 , , (1 , 1,) (, , 10) (1 ,0)
		(428,609) (85,809)	(0, 0)
Net cash used in from financing activities		(115,537)	(,0 0,00)
Net increase/(decrease) in cash and cash equivalents		1,886,081 6,357,656 108,932	(,)
Cash and cash equivalents at end of the year		8,352,669	, ,

1. Corporate Information

2 Summary Of Significant Accounting Policies

2 Summary Of Significant Accounting Policies (Continued)

2.1 B_A .●^{*}, , , A A M●. (C.●. M 1, ,)

1 01

1 01 .

2 Summary Of Significant Accounting Policies (Continued)

01

1 01 . 1 01 1. %.

(a) a May V. ... Mar. ...

1 01 1 01

,

, . , 1

.

2 Summary Of Significant Accounting Policies (Continued)

1 01 () 01 -

Lease liabilities recognised as at 1 January 2019

-

 2019
'0000

,1
(1 ,0)
(1 ,0)

0,

11,0

11,0

11,0

11,0

2 Summary Of Significant Accounting Policies (Continued)

01

2.2 C A (C.O. M.)

(A) A (M.) M. (C.O. M.)

(B) 1 JA (A. 2019)

01

0,00 ,000 - 0 ,1 ,000.

1, 0 ,000

- 0,1 ,000

1.

2.3

2.3.1 C,● ,● ,▲M●

2 Summary Of Significant Accounting Policies (Continued)

2.3 (C. 🗷 👢 ,)

2 Summary Of Significant Accounting Policies (Continued)

2.3 (C.) (C.)

01

2.4 A .• 🗚

0%

2 Summary Of Significant Accounting Policies (Continued)

11

2.5 J.O. M. A. 1. . . M

,

,

·

2.6

·

11,

.

,

- ,

01

).

(,) A, A MO, A, / , A A, .

-

/() .

-)

,

(

).

2 Summary Of Significant Accounting Policies (Continued)

2.8

,

2.9

-

, ,

10 0 10 1

(.11).

/()

. , (.11).

.

01

2.10

(▲) ,⊕,•

--(), , ,

.

() :...:

(,) C.● , (M .● M ...

2 Summary Of Significant Accounting Policies (Continued)

2.11

,

,

2.13 F, A, A A . M (C.● M · , ,)

01

2.13.3 M(🛕 👢 🕟

, (),

. /()

2.13 F. A. A . M (C. M. . ,)

1 01

2.13.3 M(▲ · • • M(C.● M · • ·)

. ()

2.13.4

,

2.16

01

,

-.

2.18 🐧 🛭 🕦 🗸

2.19

2.20

· (

). ,

2.21 B.• .• ,

1 01

, ,

- . ,

2.22 B. ● . ■ . . ■ M

,

· ·

2.23 D AM, A. A. M . M

·

/() '.

01

(A) C . M . . MV

2 Summary Of Significant Accounting Policies (Continued)

2.24 C , MA, , , , , , . . . My (C. . M , , ,)

() - 🔼

.

·

. -

-

2 Summary Of Significant Accounting Policies (Continued)

2.27

.♥ , .♥, \ **⊠**

2.28

. (()

, 0 .

().

· -

B_A

,

2 Summary Of Significant Accounting Policies (Continued)

2.31

().

1 01, - -

(-),

j.

,

•

2 Summary Of Significant Accounting Policies (Continued)

2.31 (C.) (C.)

,

01

2.32

2.33 D , , , , M . M.

0.04 A

3 Financial Risk Management

3.1 F, A, A 1 1

,),

,

(_A) M_A , M

()

. ,

(), , ,

,

, ()

.

1 01 01, / 10%

,

/()
/()
10% 10%	

10%	(25,232
10%	25,232

Year ended 31 December

rear chaca c	T December
2019 <i>RMB'000</i>	01 '000
(330,502) 330,502	(, 1)
(25,232) 25,232	(, 0)

3 Financial Risk Management (Continued)

3.1 F, A, A (C.O. M., /)

(▲) MA . M (C.● M · . .)

()

1 01 01, 0

.

/() O O

(.) C, , M

(),

()

· ,

,

Year ended 31 December

2019 RMB'000 01 (5,350) (,1 1) 5,350 ,1 1

•

3 Financial Risk Management (Continued)

3.1 F. A. A (C.O. M. ., .)

(a) C., M. (C.O. M. ., .)

, 1 01 ()

At 31 December 2019

1 to 2 2 to 3 Over 3 Current years years years **Total** 0.09% 7.99% 43.04% 3,462,118 3,460,106 191 271 1,550 3,138 3,006 15 117 1,550 1,550 15 3,006 117 1,550 4,688

Total loss allowance

Financial Risk Management (Continued)

3.1 F, A, A (C.)

> (.) C, M (C.● M,,,) ())

> > 01

Opening loss allowance as at 1 January 2019 – calculated

under IFRS 9

At 31 December

Trade red	ceivables	Other red	eivables
2019 <i>RMB'000</i>	01 <i>'000</i>	2019 <i>RMB'000</i>	01 <i>'000</i>
2,679		23,812	
2,846 (6)	,	17,666 (132)	,
(831)	(1, 0)		
4,688	,	41,346	, 1

2019 <i>RMB'000</i>		01 '000	
(21,350) 838	(,1)	j
(20,512)	(,1_))

0, ,000 (01

1 01

3 Financial Risk Management (Continued)

3.1 F, A, A (C.O. M., /)

(...) C_• , M (C_•• M · • ,)

·

, 0 ,000).

1 01

As at 31 December

2019 <i>RMB'000</i>			01 '000
21,906,787 10,471,807	 1	,	3
32,378,594		,1	11,1

,

•

()

3 Financial Risk Management (Continued)

01

3.1 F. A. A. (C. M. L.,)

As at 31 December 2019

(1)

Less than Between 1 Between 2 and 2 years and 5 years 1 year Over 5 years Total RMB'000 RMB'000 RMB'000 RMB'000 RMB'000 631,553 602,655 9,612,747 10,846,955 7,008 7,008 21,024 70,081 105,121 95,034 88,735 213,904 326,436 724,109 3,795 3,795 3,652,981 3,652,981 13,371,565 727,296 837,583 396,517 15,332,961

As at 31 December 2018 , (1)

3 Financial Risk Management (Continued)

3.2 C_{*}, M

01 01

(0) () (1) (1)

Net liability to equity ratio

As at 31 [December
2019	01
RMB'000	'000
10,718,806	, 00, 01
657,265 76,095	
(8,352,669)	(, ,)
3,099,497	,0 ,
21,381,318	0, 0 ,
24,480,815	, , 1
12.66%	.1 %

3 Financial Risk Management (Continued)

01

```
01
        Financial Risk Management (Continued)
3
                        ▲ L _ M ▲ M ● (C ● M L , )
        3.3
                ( )
                                                                                                                       1
                                                                                                                                       01
                               1
                                                01
                                                                                                                      receivable
                                                                                                           Foreign
                                                                                                                     at fair value
                                                                                 Foreign
                                                                                              Forward
                                                                                                          currency through other
                                                     Structure
                                                                                currency
                                                                                              foreign
                                                                                                            option comprehensive
                                                      financial
                                                                  Structure
                                                                                  swap
                                                                                            exchange
                                                                   deposits
                                                                                                          contracts
                                                      product
                                                                                contracts
                                                                                                                        income
                                                                                              contract
                                                                                                                                        Total
                                                         '000
                                                                      '000
                                                                                    '000
                                                                                                              '000
                                                                                                                           '000
                                                                                                                                        '000
                        Closing balance 31 December 2018
                                                        1, 01
                                                                                     0
                                                                     , 1
                                                                                                                                       1,
                                                                   , 00,000
                                                                                                             - ,1 0
                                                                                                                                   10, , 1
                                                                                                                       , 1,
                                                                                                                      - , ,01
                                                        - , 1
                                                                  - , 0 ,0
                                                                                  11,
                                                         _, 1
                                                                      ,0
                                                                                 -11,
                                                                                                                         -10,
                        Closing balance as at 31
                           December 2019
                                                                    860,894
                                                                                     85
                                                                                                             -3,795
                                                                                                                        784,418
                                                                                                                                    1,641,602
                         01
                                                                     10,
                                                                                                                                      10,
                ( )
                        F₄
                                                                                   ),
                                                                                               ),
```

).

4 Critical accounting estimates and judgements

01

4 Critical accounting estimates and judgements (Continued)

6 Property, Plant And Equipment

	Buildings and freehold land	Machinery and equipment	Electronic and other equipment	Tools, moulds, vehicles and others	Construction in progress	Total '000
Balance at 1 January 2018	, , 1 0,0 0,1 ,	, , ,1 , 0 1 , 0	1,1 , 11 ,0 0 1 , 1,	,0 0 ,	, , ,1 (,10 ,) 1 , 1	1 ,1 1,0
(())	,1 (1 ,00) (1 ,) (0,)	1 , (,) (1 ,) (,)	(0,) (, 1) (1 , 1)	(,) (1 ,) (, 0)	, 0, 0	, , 1 (1 ,) (, 1) (1, 0,)
	, 0 ,	1 1	1, , 1	1	, , 1	1 ,11 ,1
At 31 December 2018	(1, 1, 0)	11, 1, 1	, , 0 (1,1 ,)	1, , (0,)	, , 1	(, 1 , 0)
	, 0 ,	1 1	1, , 1	1	, , 1	1 ,11 ,1
At 31 December 2018	, 0 ,	1 1	1, , 1	1	, , 1	1 ,11 ,1
(())	63,090 575,693 - 121,443 (1,565)	58,875 820,315 - 374,690 (22,695)	2,870 373,409 - 197,205 (11,417)	199 2,599 - 364,844 (14,073)	17,353 (1,772,016) 19,002 1,699,881	142,387 - 19,002 2,758,063 (49,750)
()	(308,560)	(940,492)	(389,627)	(308,625)		(1,947,30 <u>4</u>)
	5,355,439	7,554,388	1,609,354	617,331	2,901,033	18,037,545
At 31 December 2019	7,208,245 (1,852,806)	12,776,290 (5,221,902)	3,097,059 (1,487,705)	1,854,294 (1,236,963)	2,901,033 	27,836,921 (9,799,37 <u>6</u>)
	5,355,439	7,554,388	1,609,354	617,331	2,901,033	18,037,545

6 Property, Plant And Equipment (Continued)

() 1 01 , 01 1,1 , 0,000).

7 Leases

Right-of-use assets

1 0000	liabilitias
Lease	liabilities

-

31 December 2019 <i>RMB'000</i>	1 01 °
628,389 4,135	1,0
39,490 29,315	0,1
701,329	1, 0
85,983 571,282	1, 0 .1
657,265	0 ,1 11,0

0 , ,000 (1

7 Leases (Continued)

Depreciation charge of right-of-use assets

2019	01
RMB'000	'000
82,854	
376	
13,250	
11,086	
107,566	

8 Land Use Rights

0 .


()

Year ended 31 December

Year ended 3	December
2019	01
RMB'000	'000
1,050,397 328 25,180	, 1,
-	1, 0
(24,977)	(1, 1)
1,050,928	1,0 0,

9 Intangible Assets

	Computer						
	Goodwill	Patents	License fee	software	Mining rights	Others	Total
	'000	'000'	'000	'000	'000	'000	'000'
Year ended 31 December 2018							
	,	, 1	,	, 1, 0	,1	1,	1 ,
			1, 1	1, 0			0
	,0		., .	, 0	, 1	1,	1 , 0
				(,1)			(,1)
()		(1,)	(,)	(1, 0)	()	()	()



9 Intangible Assets (Continued)

		Year ended 31 Dec	ember
		2019 <i>RMB'000</i>	01 '000
()	·(()) ·, ·(()) ·, ·(()) ·, ·(())	74,942 62,744 11,934 4,087 1,234	, 11, ,0
	_	154,941	1 , 0

Year ended 31 December

2019
01
% % % %- 1%
1 % 0% 1 %- %
- %

() F A, A, / A B . ● _ A . . / \ M C. ● . , ` M .

Year ended 31 December		
201	9 01	
9 1 9 9	6 1 % 6 %	

9 Intangible Assets (Continued)

Year ended 31 December

2019
01
%
1 %
1 %
%
%
%
%
%

Year ended 31 December

2019	01
% 1 % % %	% 1 % % %

Year ended 31 December

100	Cilded of Bedeimber	
	2019	01
	0% 1 % 1 % % % %	

1 01 01,

9 Intangible Assets (Continued)

Assumption

Approach used to determining values

10 Investments Accounted For Using The Equity Method

Year ended 31 December

rour orrada c	
2019 <i>RMB'000</i>	01 <i>'000</i>
43,948 155,857	0, 0
199,805	0 ,
205,737 - - (5,932)	, 0 11 , (, 0)
199,805	0 ,

10 Investments Accounted For Using The Equity Method (Continued) (A) J.O. M. M. Attributable equity interests Country/place and % of the Group as at 31 December date of ownership Company name incorporation interest 2019 01 Principle activities RMB'000 '000 43,948 0, 0 (特耐王包裝(福州)有限公司) M, M, , , , , M, A, , A, , M, A, , M, A, , A, , () **Assets Liabilities Revenues Profit Net assets** '000 '000 '000 '000 '000 Year ended 31 December 2019 50,850 6,902 62,137 3,268 43,948 Year ended 31 December 2018 () A . • . M % of Attributable equity interests to Country/place the Group as at 31 December and date of ownership interest 2019 01 Principle activities Company name incorporation '000 RMB'000 45,027 (金墾玻璃工業雙遼有限公司) , 00 110,830 11,1 .(福耀集團北京福通安全玻璃有限公司)

ﮔ ▲ .● ▲❷ , ѧ, ៸ ₪, ѧ _{, , ,} ▲❷ ៸ ▲ " ᠖		
و بر المرابع	M A, / A - M , A -	•
Assets Liabilities Revenues	Profit/ (loss) Nted as	ssets and liabilit
7,000,0 2,000,000	(1000) 11100 00	
	Assets Liabilities Revenues	

12 Deferred Income Tax Assets And Liabilities

01

1 1

1

As at 31 D	ecember
2019 RMB'000	01 <i>'000</i>
283,594 742,260	1 , 00, 0
1,025,854	,1
(507,349)	(,)
518,505	, 1
22,370 646,059	0, , 1
668,429	,
(507,349)	(,)
161,080	1 ,

12 Deferred Income Tax Assets And Liabilities (Continued)

Deferred income tax assets	Tax losses carried forward(a)	Impairment provision	Accruals	Unrealised profit (b)	Government grants	Others	Total '000
At 31 December 2018	, 0	,	,	1 1,	,1 1	,	,1
	1 , 1		, 1 	10,	1 ,00	1 ,10 ,1	1,0
At 31 December 2019	600,999	4,089	75,628	202,125	56,329	86,684	1,025,854
()			1 (1	0	1 , 000)	

() - .

,

	Withholding taxation on unremitted earnings of certain	Depreciation of property, plant and		
Deferred income tax liabilities	subsidiaries	equipment '000	Others '000	Total '000
At 31 December 2018	0, 1	, 0	,	,
	1 , 1	(,)	(, 0) (,1 1)	(,)
At 31 December 2019	63,976	520,283	84,170	668,429

13 Inventories

()

2019 01

As at 31 December

1 01

14 Trade And Other Receivables

	2019 RMB'000	01 <i>'000</i>
	NIND 000	000
Trade receivables due from third parties (a):		
(1 ())	20,011 3,462,118	10, 00
	(4,688)	, , , (,)
	3,477,441	, 0 ,10
Other receivables due from third parties (b):		
Other receivables due from third parties (b).	504,702	,
	(41,346)	(, 1)
	400.050	
	463,356	
Amount due from related parties (Note 38(c)):		
()	182,681	<u>, </u>
Others		
Others:	222,502	0,1
-	326,367	,
	548,869	
Trade and other receivables	4,672,347	
-		
	() (180,000)	()
	(180,000)	
	(180,000)	()
Trade and other receivables – net	4,492,347	, ,

14 Trade And Other Receivables (Continued)

01

'000

1 , 1 , 1 1, 00

, 1

, 0

As at 31 December 2019

RMB'000

1 01

14 Trade And Other Receivables (Continued)

()

16,614				
25,729				
327,599				
41,346				
93,414				
504,702				
	01	01	1	()
_				

.1

15 Cash And Cash Equivalents And Restricted Cash

()

As at 31 December						
2019 RMB'000	01 <i>'000</i>					
8,356,154 (3,485)	(, 1)					
8,352,669	, ,					

()

15 Cash And Cash Equivalents And Restricted Cash (Continued)

01

()

As at 31 December

ASULUIL	CCCIIIDCI
2019	01
RMB'000	'000
4 500 040	4 4
1,586,612	1, 1,
6,445,195	, 0,
260,106	111,0
20,390	,
40,366	10, 0
8,352,669	1 1

()

As at 31 December

2019	01
RMB'000	<i>'000</i>
3,485	, 00
	,11
3,485	, 1

As at 31 December

2019	01
RMB'000	'000
3,030	1,
24	,
431	,1
3,485	, 1

16 Financial Instruments By Category

					1 1
		()		1
()				1

Financi	ial li	abili	ties

Financial assets

	*			0
-				1
				1

,

2019 RMB'000		01 '000
4,492,347 8,352,669	,	,
784,418		
860,894 85		,
14,490,413	1,	1,0

2019 RMB'000	01 <i>'000</i>
4,206,392 10,718,806 657,265 76,095 3,795	, 00, 01
15,662,353	1,,1

.

()

17 Financial Assets At Fair Value Through Profit Or Loss, Financial Assets At Fair Value Through Other Comprehensive Income And Derivative Financial Instruments

01

17 Financial Assets At Fair Value Through Profit Or Loss, Financial Assets At Fair Value Through Other Comprehensive Income And Derivative Financial Instruments (Continued)

() 1 01, 1 01 1,000,000 1, ,,000, 01). () 1 01, 19 Share Premium , Other Reserves And Retained Earnings

01

				Other res	serves	
	Share premium	Retained Earnings	Statutory reserves	Currency translation differences	Capital reserve	Total
Balance at 1 January 2018	, 0 ,		1, 1 ,	(0 , 0)	1, 0	1, ,
()		(, 0) ,11 , (, , 10)	, 0			, 0
				1 ,	(1,0)	1 , (1,0)
At 31 December 2018	, 0 ,	,1 ,1	, 0,	(1,)	0,	, , 1
Balance at 31 December 2018	, 0 ,		, 0,	(1,)	0,	_ , , 1
()		(,) , , (1, 1,)	,			,
				1 ,0		
At 31 December 2019	, 0 ,	, 0,	, , 0	1 1,01	0,	, 0, 00
()),				10%	
,				0%		
,	,	ý				
		%				

1	01

20 Borrowings

Non-current:

()

Current:

()

Total borrowings

- (*) 1 01,
- (∠) C.●, .● ▲ M B.●, ,

As at 31 December

As at or becember				
2019	01			
RMB'000	<i>'000</i>			
2,227,206	1, 0,			
-	, 1			
(1,034,206)	(1, 0 , 1			
1,193,000	1, ,			
8,491,600	, 1 , 0			
-	0,1 0			
-	00,			
1,034,206	1, 0 , 1			
9,525,806	,1_,			
10,718,806	, 00, 01			

(01 0,000)

·

			Issuance (date	Maturity	Interest rate	Principal (amount '000)
-	1	01	01	-	_	.00%		00,000

01 01,

		Issuance date	Maturity	Interest rate	Principal amount ('000)
-1	001	01 11	0	. 0%	00,000
-1	001	01 0	0	. 0%	00,000
-1	00	01 0 1		. %	00,000
-1	00	01 0 0	0	.1 %	00,000
-1	00	01 0		. 0%	00,000

20 Borrowings (Continued)

(,)

()

()

1 .

As at 31 December

As at 51 December				
2019 RMB'000	01 '000			
9,363,671 1,355,135	, , 1			
	, 10			
10,718,806	, 00, 01			

As at 31 December

2019	01
RMB'000	'000
7,779,756	, , 01
2,939,050	1, 0, 00
10,718,806	, 00, 01

As at 31 December

2019	01
RMB'000	'000
9,525,806	,1 ,
593,000	,000
600,000	
10,718,806	, 00, 01

20 Borrowings (Continued)

(1)

()

-

01 1 01.

(

1 01

As at 31 December

2019	01
3.42%	. 0%
3.29%	. %
0.61%	0. %

As at 31 December

A3 at 01 December		
2019 RMB'000	01 '000	
1,193,000	1, ,	
1,152,326	1, 10,	

21 Long-term payables

As at 31 December

2019 RMB'000 '0000

76,095 (3,604)

72,491

, 0 .

22 Deferred Income On Government Grants

, 0,000

01

As at 31 December

2019	01
RMB'000	<i>'000</i>
673,449	,
	,11
673,449	,

()

01,

()

For the year ended 31 December

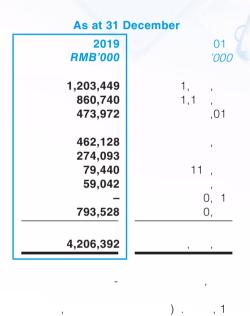
2019 RMB'000	01 <i>'000</i>
536,835 189,127 (52,851) 338	1, 10 , 0 (0,) 1,1
673,449	,
(52,851)	(0,)

23 Trade And Other Payables

, (())
1 01 01 ,

0. 0 1.

(



(

24 Contract Liabilities

As at 31 December

2019

RMB'000

695,400

, 0

(*)

Year ended 31 December

2019 RMB'000		01 ′000
207,027	1	,

25 Revenue And Cost Of Sales

Year ended 31 December

201	9	01	
Revenue RMB'000	Cost of sales RMB'000	'000	'000
TIME 000	TIME 000	000	000
18,957,337	12,540,656	1 , 1,	1 , , 0
3,644,798	2,421,573	, 0,	1, ,
1,903,485	1,838,824	, , , , , , , , , , , , , , , , , , , ,	, 1
24,505,620	16,801,053	,1 ,	1,,
(3,401,742)	(3,401,742)	(, 0, 0)	(, 0, 0)
21,103,878	13,399,311	Ο, ,	11, ,

Year ended 31 December

2019		01
RMB'000		'000
10,809,575	11,	,
9,554,837 10,294,303	11,0	,0 , 1
21,103,878	0,	,

- () 1 01 ,
- (,) 1 01 , 1 , ,000

(

26 Other Income

()

()

Year ended 31 December

2019	01
RMB'000	<i>'000</i>
128,903	11 ,00
52,851	
181,754	1 , 0

27 Other Gains - Net

(())

, (()) ()/ ()

Year ended 31 December

rear chaca c	or December
2019 RMB'000	01 <i>'000</i>
135,764 - -	,1 ,0 (,1)
98,833	,
(10,432) (35,748) (9,277) (732) (177,337) 6,804	(,) (1,) ()
7,875	1,00 , 0

.

28 Expenses By Nature

Year ended 31 December

Year ended 3	31 December
2019	01
RMB'000	'000
6,461,684	, ,
(60,928)	(1,)
4,463,949	, , 0
1,947,304	1, 0,
1,766,319	1, ,1
635,656	1, 1
408,600	,
204,783	1,
229,076	,
106,024	,
107,566	
70,619	, 1
88,490	, 0
81,236	,
100,060	,_
50,876	,0
24,977	,
76,608	,
-	,
F 700	
5,736	,
903	,0
3,940	,
1,114,753	0,
17,888,231	1 , ,1

29 Employee Benefit Expenses (Including Directors, Supervisors And Senior Management's Emoluments)

· ·

Year ended 31 December		
2019	01	
RMB'000	'000	
3,682,377	,1 ,1 0	
673,022 108,550	, 11 ,0	
4,463,949	, , 0	

(-) F 1 M A / 1 / 1 A (01)

(01

Year ended 31 December		
2019 RMB'000	01 <i>'000</i>	
9,741	, 00	
319 435	1	
10,495	, 1	

1

Emoluments bands

,000,001	, 00,000
, 00,001	,000,000
	, ,
,000,001	, 00,000
, 00,001	,000,000
,000,001	, 00,000
, 00,001	,000,000
,000,001	, 00,000

Year ended 31 December	
2019	01
_	
_	1
2	4
2	'
-	_
-	1
-	
1	
3	

,

30 Finance Costs - Net

Finance income:

Finance cost:

()

,

Finance costs - net

Year ended 31 December

i cai ciiaca c	71 December
2019 RMB'000	01 '000
(284,421)	()
446,600 13,913 (28,457)	0 , (1,10)
432,056	, 0
624	0
432,680	
148,259	1 0,1

31 Income Tax Expense

Year ended 31 December

2019 RMB'000 01 597,669 , (264,713) 1 0, 332,956 ,1

%.

(1)

01

/ -1 %

1 . %

0%. 1 01,0%,
0% (01).

31 Income Tax Expense (Continued)

Year ended 31 December			
2019 RMB'000	01 <i>'000</i>		
3,230,573	, 1, 0		
910,131	1, ,1		
(427,495)	(1,0)		
1,405	1, 10		
1,344	(1,01)		
123,480	110,		
(15,586)	(10 , 1)		
(214,180)			
(2,528)			
13,215	,		
(56,830)	(,)		
332,956	,1		
	l		

32 Earnings Per Share

(🔺)

'000)

Year ended 31 December

01 01 2,897,868 2,508,618 ,11 , , 0 , 1 1.16 1.

34 Cash Generated From Operations

		Year ended 31 De	cember
		2019 RMB'000	01 '000
		3,230,573	, 1, 0
	, () () () , ()	1,947,304 107,566 24,977 50,876 9,277	1, 0,
	() ()	(98,833) - -	(,) , 1 (,0)
() - (0) (10) (1) (1)	(52,851) - (284,421) 432,680 (108,932) 5,932 20,512 3,940 35,748	(0,) (,0) , 0 (,) (,) ,1
	-	(42,665) (261,858) 345,701	(,) (0,)
		5,365,526	,0 ,

34 Cash Generated From Operations (Continued)

01

Year ended 31 December

01
'000
1 ,0 0 (,)
,

As at 31 December

2019 RMB'000		0 '0	1 20
8,352,669 860,894 (657,265)	,	,	
(76,095) (9,525,806) (1,193,000)	(,1 (1,	,	_)
(2,238,603)	(1,	,	_)
8,352,669 860,894 (9,222,958) (2,229,208)	 , (, (,1	,)
(2,238,603)	(1,	,	_)

34 Cash Generated From Operations (Continued)

Financial assets at fair value Cash and through Borrow due Borrow due cash profit or within one after Lease Long-term Total year one year equivalents loss liabilities payables '000 '000 01 , , , , (,1 ,) (1, ,) (1, ,)

1 01 , , 0, (, , 0) (1,1 ,000) (,)

35 Contingencies

1 (.)

1 01,

36 Commitments

2019 01 RMB'000 1,206,793 1, 0, 1

(11,0)

(11,0)

37 Business Combination (Continued)

Fair value '000

,
,
,
1,00

,
1,00

,
1,000

, ,000 1 1 01 . 1 01 , 1 01 , , ,000 .

,

1 01,

37 Business Combination(Continued)

2019 RMB'000

66,000

(45,686)

20,314

() A , \ M●, -, ▲M, .● M

-

.

(福耀集團北京福通安全玻璃有限公司)

(福建三鋒投資有限公司)

38 Related Party Transactions

1 01 01 01 01 (人) Name of related party (曹德旺) (福建省耀華工業村開發有限公司) (三益發展有限公司) (生益發展有限公司) (生益發展有限公司) (生态型玻璃工業雙遼有限公司) (金型玻璃工業雙遼有限公司) (環創德國有限公司)

38 Related Party Transactions (Continued)

Year ended 31 December			
2019	01		
RMB'000	'000		
3,072	,		
2,297	1,		
5,369	,0		

- () ., .

Year ended 31 December 2019 RMB'000 152,086 74,889 2,378 229,353

1 01 **38 Related Party Transactions (Continued)** () <u>*</u> , <u>N</u> , .• , Year ended 31 December 2019 01 RMB'000 '000 - () ., . Year ended 31 December 2019 01 RMB'000 '000

38 Related Party Transactions (Continued)

,

(*)

() Baa, , M , AM, AM

()

Year ended 31 December		
2019 RMB'000	01 '000	
28,046	,	
914 719	1	

, 1

29,679

As at 31 December

2019 RMB'000	01 <i>'000</i>
182,681 42,965	,
225,646	0 ,

38 Related Party Transactions (Continued)

 $(\) \quad \mathsf{B}_{\mathtt{A}} \ \mathsf{A}, \ \mathsf{C} \qquad \mathsf{M} \ \mathsf{C} \ \mathsf{A} \ \mathsf{M} \ \mathsf{C} \$

()

.,

()

As at 31 December

As at or becelliber						
2019	01					
RMB'000	<i>'000</i>					
182,439	1 ,					
242	1					
	0,00					
182,681	,					

As at 31 December

2019	01
<i>RMB</i> '000	'000
42,965	,

As at 31 December

7.10 0.1 0.1	
2019	01
RMB'000	'000
22 121	
33,131 25,911	,
25,911	
59,042	,

38 Related Party Transactions (Continued)

() Ba a, . M . A A. . :

- () ., .

ASALUIL	December
2019 RMB'000	01 <i>'000</i>
21,759 11,372	1 , 1
33,131	,

As at 31 December

2019	01
<i>RMB</i> '000	'000
33,131	,

As at 31 December

2019 RMB'000	01 '000
25,555 356 	,
25,911	,

As at 31 December

2019 RMB'000	01 '000
169,264 55,725	
224,989	

39 Subsidiaries

1 01

Country/Place of incorporation

Company name Legal Form

39 Subsidiaries (Continued)

		1		01		()
Company name	Legal Form	Country/Pla of incorpor and princip activities, c incorporati	ation le late of	Issued and paid up capital/ registered capital ('000)	Effective interests held by the Group	Direct or Indirect	Principle activities
(上海福耀客車玻璃有限公司)		,	00	00,000	100%		
(汽車飾件有限公司)		,	01		100%		
(汽車飾件國際有限公司)		,	01		100%		
(汽車飾件(德國)有限公司)		,	01	0,000	100%		
() ,, (福耀集團上海汽車飾件有限公司)		,	00	00,000	100%		
(福耀集團通遼有限公司) () .(福耀集團(福建)工程玻璃有限公司)	•1	,	1	0,000	100%		
() ., . (福耀玻璃 重慶)有限公司)		1	00	,000	100%		
(,	00	,000	100%		
, , , (廣州福耀玻璃有限公司)		,	00	,000	100%		
.(海南文昌福耀矽砂有限公司)		,	00	0,000	100%		
., .(廣州南沙福耀汽車玻璃有限公司)		,	00	00	100%		
() (福耀(長春)巴士玻璃有限公司)		1	00	, 0	100%		
(重慶萬盛浮法玻璃有限公司)			00	00,000	100%		
(鄭州福耀玻璃有限公司)		,	011	00,000	100%		

39 Subsidiaries (CONTINUED)

		Country/Place of incorporation and principle activities, date of incorporation		01		()
Company name	Legal Form			Issued and paid up capital/ registered capital ('000)	Effective interests held by the Group	Direct or Indirect	Principle activities
(福州福耀模具科技有限公司)		,	01	00,000	100%		,
(福建三鋒控股集團有限公司)		,	01	100,000	100%		,
.(福建福耀汽車飾件有限公司)		1	01	00,000	100%		
·, ·		,	01	100,000	0%		
(福建三鋒汽車服務有限公司) () (福耀(慶門)精密製造有限公司)		j	00	1 ,000	%		,
(佛山福耀玻璃有限公司)		,	01	10,000	100%		
(漵浦福耀矽砂有限公司)		,	01	1 ,000	1%		
()		,	01	1 0,000	100%		
(福耀集團(瀋陽)汽車玻璃有限公司)		,	010	110,	100%		
(福耀玻璃俄羅斯有限公司)		,	01	00,000	100%		
(福耀玻璃(蘇州)有限公司)		,	0.4	0,000	100%		
(福耀國際控股有限公司) (成都綠榕汽車玻璃有限公司)		1	01	,000	100%		
· (煙臺福耀玻璃有限公司)		,	01	0,000	100%		
(武漢福耀玻璃有限公司)		,	01	0,000	100%		
(柳州福耀玻璃有限公司)		,	01	0,000	100%		
(本溪福耀矽砂有限公司)		j	01	0,000	100%		

39 Subsidiaries (Continued)

		1		01		()
Company name	Legal Form	Country/Place of incorporation and principle activities, date of incorporation		Issued and paid up capital/ registered capital ('000)	Effective interests held by the Group %	Direct or	Principle activities
· (福耀玻璃美國有限公司)		,	01	0,000	100%		
(福耀美國 資產公司)		,		0.	100%		
(福耀玻璃伊利諾伊有限公司)		,	01	1.0	100%		
(福耀美國 資産公司)		,	01	0.	100%		
(1	01	0	100%		
. (汽車飾件(墨西哥)有限公司	·)	,	010		100%		
·, · · (天津泓德汽車玻璃有限公司)		,	01	00,000	100%		
(本溪福耀浮法玻璃有限公司)		, 01		00,000	100%		

39 Subsidiaries (Continued)

		ı		U I		()
Company name Legal Form		Country/Place of incorporation and principle activities, date of incorporation		Issued and paid up capital/ registered capital ('000)			Principle activities
() (福耀)通途/精鋁有限責任公司)		, 01		10,000	100%		
.(江蘇福耀汽車飾件有限公司)()	,	,	01	0,000	100%		
		1	01	1 0,000	100%		
., . (福耀汽車鉛件(福建)有限公司)() () ., . (福耀科技發展(蘇州)有限公司)()		,	01	0,000	100%		& ,

40 Events Occurring After The Reporting Period

01

0 0, 0 01 0001 0. 001) 001 00,000,000,), 00% 00,000,000, . (中國銀行股份有限公司), 1 0 , 100 (100 0 0, 0 01 000 . 0 0 () 1 00) 00,000,000,), 1 0 0, 100 (100), , (興業銀行股份有限公司), 0 0 () 0 0, 10 00011 . 00,000,000, 001 100 . (中國銀行股份有限公司), .1 % (0 0.

40 Events Occurring After The Reporting Period (Continued)

41 Balance Sheet And Reserve Movement Of The Company

()

ASSETS Non-current assets

- -

-

Current assets

Total assets

AS at 31	December	
2019 RMB'000		01 '000
767,145 54,777		,
34,033		,0 1
103,079		,0 1
6,770,392	,	,
26,189		,1
3,793,548	,	,
8,727		,
11,557,890	,	, 1
301,614 14,492,313	1,	,
860,894		,
661,803		
6,258,633	,C)1 , 1
22,575,257	1,1	,
34,133,147	0,	0, 1

41 Balance Sheet And Reserve Movement Of The Company (Continued)

		As at 31 December		
			2019 RMB'000	01 '000
EQUITY Total equity	((())	2,508,618 6,202,553 2,688,960 6,241,590 17,641,721	, 0 , 1 , 0 , , 0, ,0 ,
LIABILITIES Non-current liabilities				
Non-current nabilities			1,193,000	1,1 ,000
			28,469 105,800	10 , 1
			18,346	1 , 1
			1,345,615	1, ,
Current liabilities				
			11,792,425	, ,
			56,212 132,240	00,0 11 ,
			3,133,662	, , 0
			3,795	,0
			27,477	
				11,
			15,145,811	1 , ,0
Total liabilities			16,491,426	1 , 0,0
Total equity and liabilities			34,133,147	0, 0, 1

41 Balance Sheet And Reserve Movement Of The Company (Continued)

	Retained earnings Other reserves
Balance at 1 January 2018	
01 01	, ,100 (, 0) , 0 (, , 10)
At 31 December 2018	,0 , , 0,
Balance at 31 December 2018	,0 , , , 0,
01	, , 1 (,) , (1, 1,)
At 31 December 2019	1 0 0

housing fund

42 Benefits And Interests Of Directors And Supervisors

allowances, medical Salaries, insurance and wages and other social Director's fee bonuses insurance Others **Total** RMB'000 RMB'000 RMB'000 RMB'000 RMB'000 **Executive directors** 1, 0 0 1, , 10 , 101 , 1 () ,1 1 Non-executive directors 1, 1, 0 0 0 0 Independent nonexecutive directors

 Supervisors

 .
 1 0
 ,1
 1
 , 0

 .
 1 0
 1 0
 1 0

1,0 1 , 0 1 ,1

42 Benefits And Interests Of Directors And Supervisors (Continued)

1 01 ,

Independent nonexecutive directors

. () . 1 0 . 1 0 . 1 0

 Supervisors

 .
 1
 1

 .
 1
 0

 .
 1
 0

 .
 1
 0

 .
 1
 0

 .
 1
 0

 .
 1
 0

 .
 1
 0

 .
 1
 0

 .
 1
 0

 .
 0
 0

 .
 0
 0

 .
 0
 0

 .
 0
 0

 .
 0
 0

 .
 0
 0

 .
 0
 0

 .
 0
 0

 .
 0
 0

 .
 0
 0

 .
 0
 0

 .
 0
 0

 .
 0
 0

 .
 0
 0

 .
 0
 0

 .
 0
 0

 .
 0
 0

 .
 0
 0

 .
 0
 0

 .
 0
 0

 .
 0
 0

 .
 0
 0

 .
 0
 0

 .

() - O1.

1,0

'n	n	1

	For the year ended December 31				
Items	2019	01	01	01	01
Revenue Gross profit	21,103,878 13,399,311 7,704,567	0, , 11, ,	1 , 1 , 0 10, 1 , , , 10	1 , 1, , , 1 , , 1	1 , , , , 1 , , 0
	1,481,567 2,194,223	1, , 1 ,0 1, 1	1, , 0 1, 0 , 11	1,1 , 0 1, ,	1,0 0, 1, ,
/()	813,130 181,754 7,875	1 , 0 1,00 , 0	0 , 1 1 ,11 - , 0	,	,
Operating profit	20,512 3,384,764 284,421 432,680	,1 ,0 , 0 ,0 , 0	, 10, 1 , 1 ,	, 0,0 10 , 1 , 1	, 0 , 0 1 , 1 0, 1
Finance costs – net	148,259	1 0,1	, 1	1,1	1 0,
Profit before income tax	-5,932 3,230,573 332,956	, 1, 0 ,1	- ,01 , ,1 1,	-11 , 1 , , 0	,0 ,0
Profit for the year Profit is attributable to:	2,897,617 2,897,868 -251	,10 , 0 ,11 , -1 , 1	,1 , 1 ,1 , 1 - 0	,1 1, ,1 , -1, 11	, 0 , 1 , 0 , ,11
Profit for the year	2,897,617 1.16 1.16	,10 , 0 1. 1.	,1 , 1 1. 1.	,1 1, 1. 1.	, 0 , 1 1.10 1.10
				'000	
		As	at December 31		
Items	2019	01	01	01	01
	38,838,517 17,457,199 21,381,318	, 0 , 1 1 , 00, 0, 0 ,	1, 1 , 1 , , 1 1 ,01 , 1	, , 11, , 01 1 ,0 ,	, 1, , 11, 0 1 , ,